# POINT IN TIME COUNT 2022

ADAMS COUNTY DATA

Please note that the Point in Time is only a snapshot of homelessness on a single night with numerous variables that could result in an undercount.

# 462 PEOPLE EXPERIE HOMELESSNESS PEOPLE EXPERIENCING

on a single night in Adams County, Colorado

#### **SHELTERED**

274

People who stayed in Emergency Shelter, Transitional Housing, or Safe Haven Programs

#### UNSHELTERED

188

People who slept on the streets or another place not meant for human habitation

## **WHERE THEY** STAYED

This year's count occurred on Monday, January 24, 2022 and was the first comprehensive count since 2020.

**Emergency** Shelter 49%



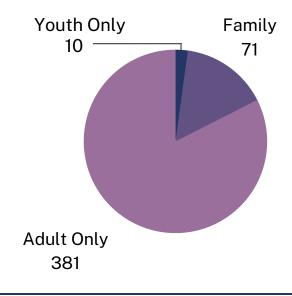
Unsheltered 41%

Transitional Housing 10%

Experiencing homelessness for the first time







#### HOUSEHOLD TYPE

Family represents an adult household 25+ with at least one child present. Youth Only represents transition aged youth 18-24, unaccompanied youth, and parenting youth. Adult Only represents those 25+ without children.

## CONDITIONS & BARRIERS

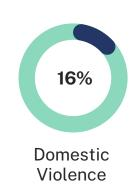






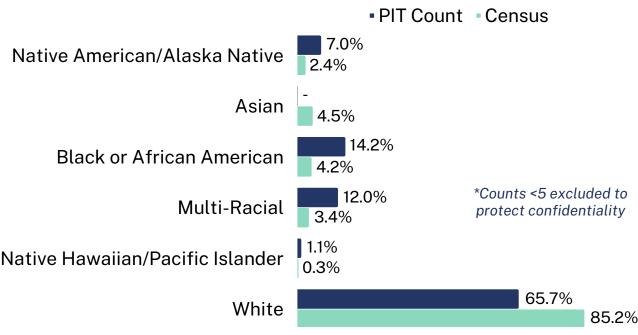


38%



### RACIAL DISPARITIES

Native Americans/Alaska Natives are overrepresented (2.9X) in homelessness relative to the general population in Adams County. The same is true for those identifying as Black/African American (3.4X), Multi-Racial (3.5X), and Native Hawaiian/Pacific Islander (3.7X)



Visit mdhi.org/pit to learn more